
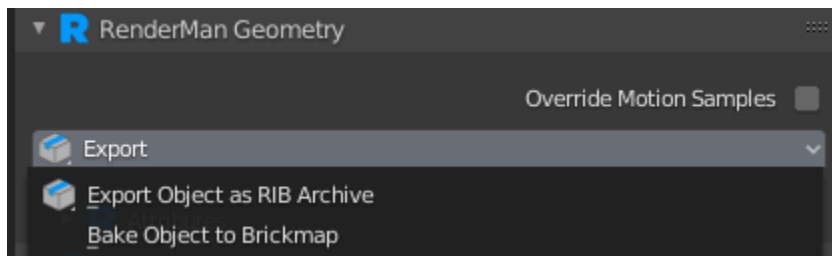


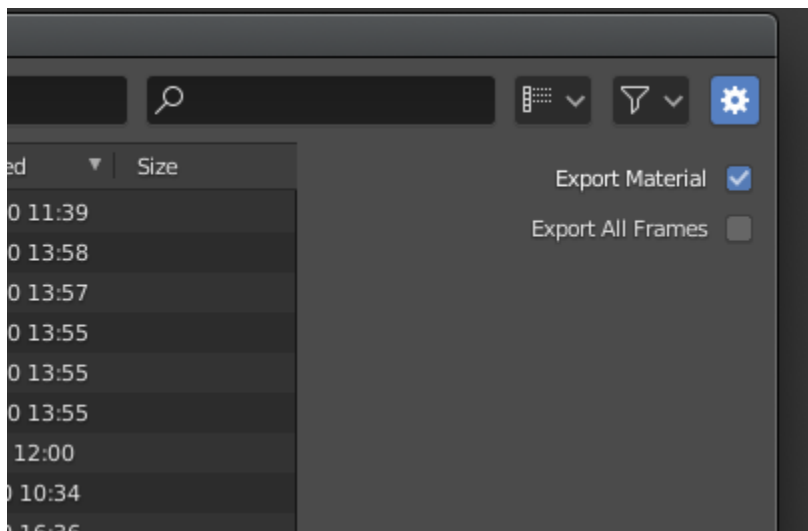
Archives in Blender


Export to RIB Archive

To export a geometry or a group of geometry to a RIB archive, select the objects, go to the object properties , and under the RenderMan Geometry panel, select Export and then Export Object as Archive



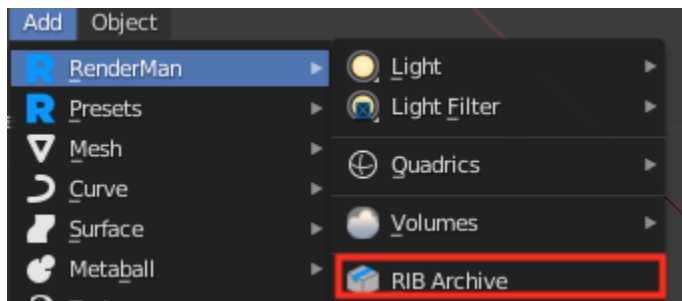
You can also select whether or not you want the materials that are assigned to the geometry to be exported and whether or not you want to archive all of the frames.




 If you anticipate needing to override the material that's on the objects in the archive, uncheck Export Material

Import RIB Archive

You can import a RIB archive from the Add menu.



Override Material

If you want to attach a material to the RIB archive, you can do that using the Material Override panel in the object properties . **NOTE:** if there is already a material attached on the object in the archive itself, then that will take precedence.

